**INTERNATIONAL: Weekly Poultry Imports (Mon)**
**Agricultural Marketing Service**
**Poultry Market News & Analysis Branch**

**Mon. Aug 20, 2012**

**Federally Inspected Imports of Poultry Product to the U.S.** (raw, in pounds) (preliminary)

| Week ending: | Whole Product[1/] | | | | Ground Product | |
|---|---|---|---|---|---|---|
| | Chicken | Turkey | Ducks/Geese | Ratites [2/] | Chicken | Turkey |
| 8/18/2012 | 2,132,002 | 298,618 | 79,755 | 0 | 117,598 | 40,935 |
| 8/11/2012 | 2,337,304 | 224,173 | 20,408 | 0 | 196,284 | 147,216 |
| 8/20/2011 | 2,888,288 | 309,055 | 63,660 | 8,609 | 82,157 | 381,864 |
| 2012 Year to Date*: | 64,315,318 | 8,044,713 | 1,719,810 | 2,532 | 2,740,759 | 4,150,504 |
| 2011 Year to Date*: | 69,305,687 | 7,957,990 | 2,097,125 | 22,574 | 1,478,979 | 4,763,864 |
| **Month of :** | | | | | | |
| Jul 2012 | 9,749,051 | 988,663 | 238,784 | 0 | 525,230 | 548,541 |
| Jun 2012 | 7,362,690 | 1,236,064 | 261,353 | 0 | 278,286 | 452,079 |
| Jul 2011 | 9,153,184 | 987,819 | 358,262 | 0 | 189,671 | 648,888 |

**Whole Product Chicken Imports**

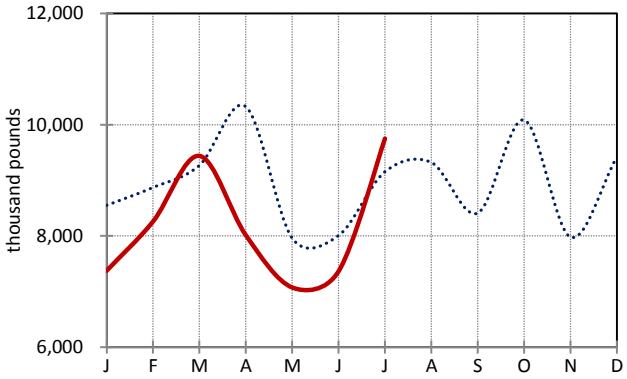


**Ground Product Turkey Imports**

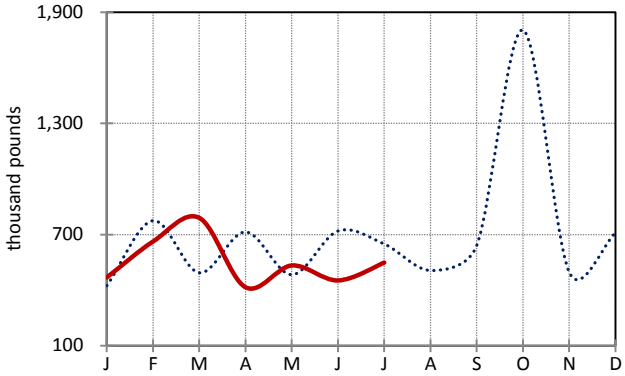


**Whole Product** **Total Annual Imports** **Ground Product**

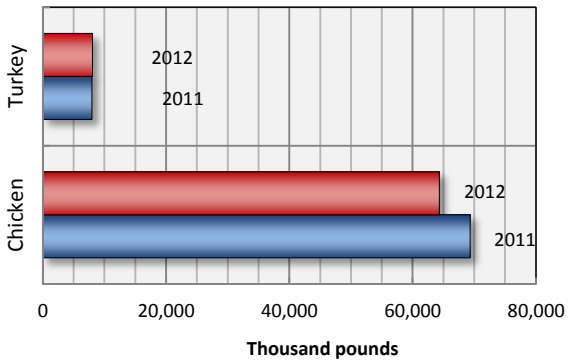


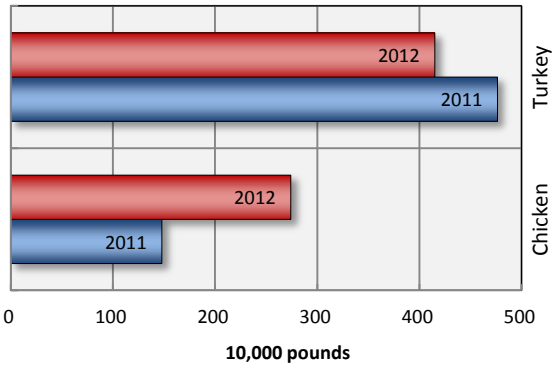


**Notes:**

1/:Whole product includes raw, bone-in and boneless cuts, whole birds, and parts.

2/: Ratites include ostrich and emu.

Report includes product inspected by the USDA Food Safety and Inspection Service (FSIS).

*Note: Year to-date totals reflect comparable time periods.