TURKEY: Weekly National Fresh and Frozen Whole Young Turkeys (Fri)

Fri. Jul 20, 2012

Agricultural Marketing Service, Poultry Market News & Analysis

Weighted Average Prices, cents per pound, F.O.B. Shipper Dock Basis - Week Ending July 20, 2012

FROZEN Whole Body Turkeys - commodity pack or equivalent; minimum 10,000 lb lots; current negotiation for delivery within two weeks.

U.S. Grade A - FROZEN	Current Week		Last Week		Last Year		June Averages		
	wtd avg (cents/lb)	volume (000 lbs.)	wtd avg (cents/lb)	volume (000 lbs.)	wtd avg (cents/lb)	volume (000 lbs.)	This Month	Last Month	Last Year
8-16 lb. (Hens)	106.50 [1]		106.10 [1]		104.00 [1]		106.00	107.77	103.14
16-24 lb. (Toms)	107.00 [1]		106.50	80	105.50 [1]		106.51	108.86	105.06

[1] based on offers.

FRESH Whole Body Turkeys - with timers; for delivery within the next seven days.

U.S. Grade A - FRESH	Current Week		Last Week		Last Year		June Averages		
	wtd avg (cents/lb)	volume (000 lbs.)	wtd avg (cents/lb)	volume (000 lbs.)	wtd avg (cents/lb)	volume (000 lbs.)	This Month	Last Month	Last Year
Priced At Time Of Sale:									
8-16 lb. (Hens)	117.00	116.5	117.00	116.5	113.65	86.0	116.52	115.38	111.08
16-24 lb. (Toms)	115.32	56.0	115.32	56.0	111.70	50.0	115.29	114.30	108.97
Price To Be Determined:									
8-16 lb. (Hens)	--	2.5	--	2.5	--	2.5	--	--	--
16-24 lb. (Toms)	--	2.5	--	2.5	--	2.5	--	--	--

2012 — 2011 — Prior 3 Year Avg.

National FROZEN Hen Trend

(weighted average price in cents per pound; f.o.b. shipper dock)

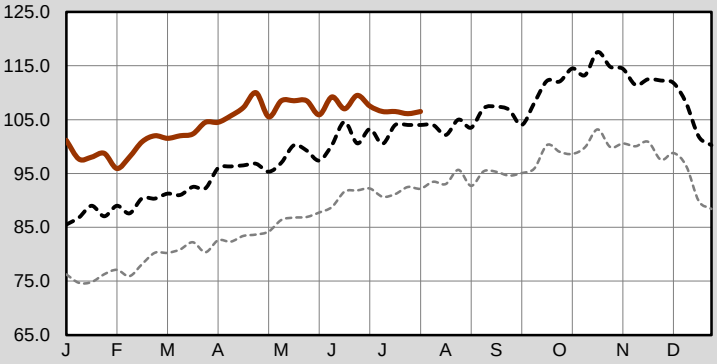

National FRESH Hen Trend

(weighted average price in cents per pound; f.o.b. shipper dock)

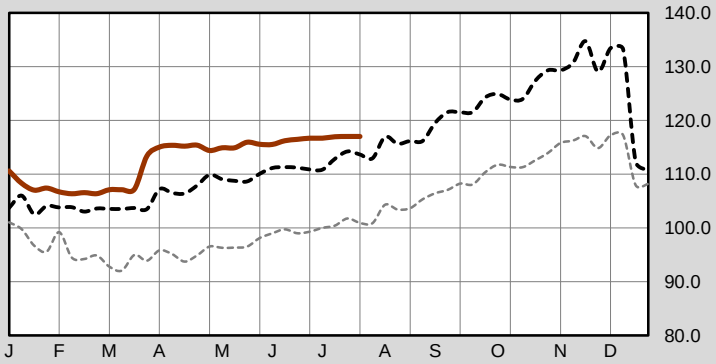

Weekly Turkey: RTC Volume vs. Frozen Price

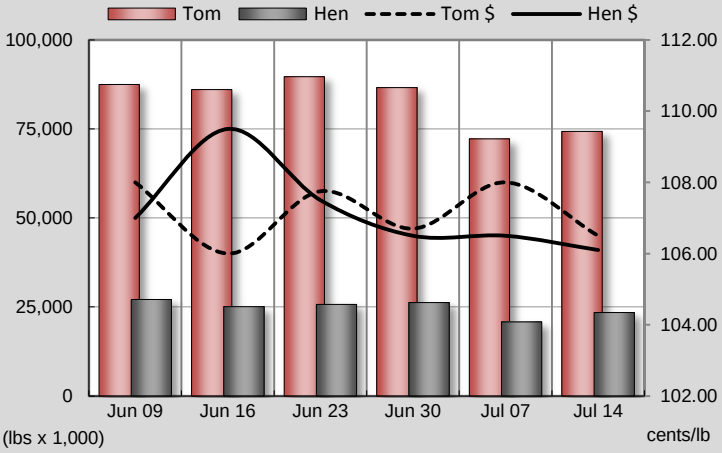

Cold Storage Holdings - Frozen Hen Turkeys

(1,000 pounds) Source: NASS Monthly Cold Storage

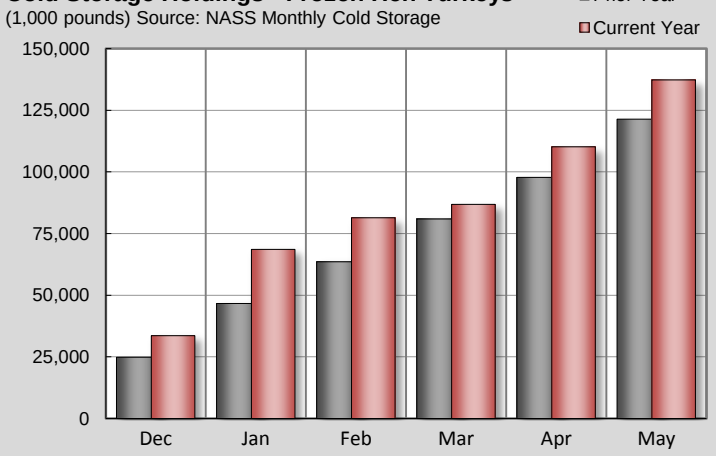

Source: USDA AMS Poultry Market News & Analysis; www.ams.usda.gov/pymnhomepage

Des Moines, IA (515) 284-4471: Email: PYMNDSM@ams.usda.gov

Prepared: 20-Jul-12 11:21 AM Central Time