TURKEY: Weekly National Fresh and Frozen Whole Young Turkeys (Fri)

Fri. Jan 28, 2011

Agricultural Marketing Service, Poultry Market News & Analysis

Weighted Average Prices, cents per pound, F.O.B. Shipper Dock Basis

Frozen Whole Body Trading - Week Ending January 28, 2011 - (commodity pack or equivalent; minimum 10,000 lb lots)

U.S. Grade A - FROZEN	Current Week		Last Week		Last Year		January Averages		
	wtd avg (cents/lb)	volume (000 lbs.)	wtd avg (cents/lb)	volume (000 lbs.)	wtd avg (cents/lb)	volume (000 lbs.)	This Month	Last Month	Last Year
8-16 lb. (Hens)	87.04	2,015	89.00	20	76.00	80	88.14	97.90	72.71
16-24 lb. (Toms)	87.08	885	89.00	20	72.57	--	88.14	97.15	72.69

Fresh Whole Body Trading - Week Ending January 27, 2011 - (with timers; for delivery within the next 7 days)

U.S. Grade A - FRESH	Current Week		Last Week		Last Year		January Averages		
	wtd avg (cents/lb)	volume (000 lbs.)	wtd avg (cents/lb)	volume (000 lbs.)	wtd avg (cents/lb)	volume (000 lbs.)	This Month	Last Month	Last Year
Priced At Time Of Sale:									
8-16 lb. (Hens)	104.09	80.0	102.54	79.6	86.83	57.5	104.09	113.04	90.09
16-24 lb. (Toms)	103.83	47.0	103.48	31.0	86.00	5.0	104.25	113.50	84.57
Price To Be Determined:									
8-16 lb. (Hens)	--	2.5	--	2.5	--	5.0	--	--	--
16-24 lb. (Toms)	--	2.5	--	2.5	--	5.0	--	--	--

⊥ based on offers.

2011 — 2010 — Prior 3 Year Avg.

National Frozen Hen Trend
(weighted average price in cents per pound; f.o.b. shipper dock)

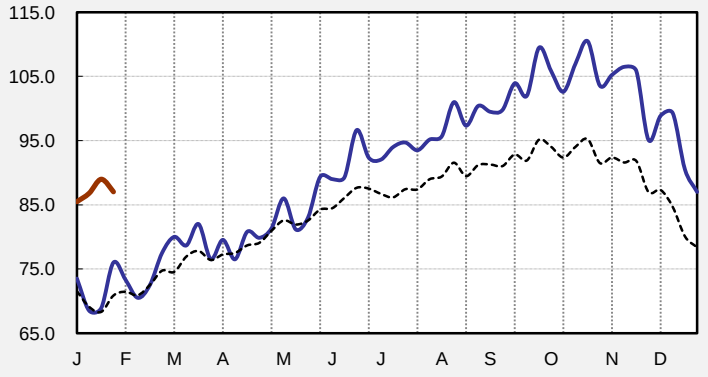

National Fresh Hen Trend
(weighted average price in cents per pound; f.o.b. shipper dock)

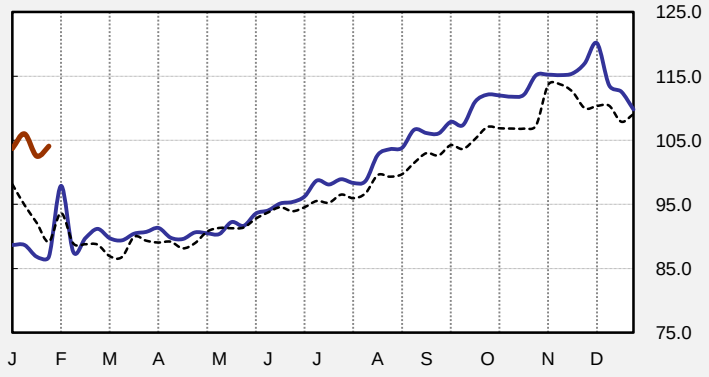

Weekly Turkey: RTC Volume vs. Frozen Price

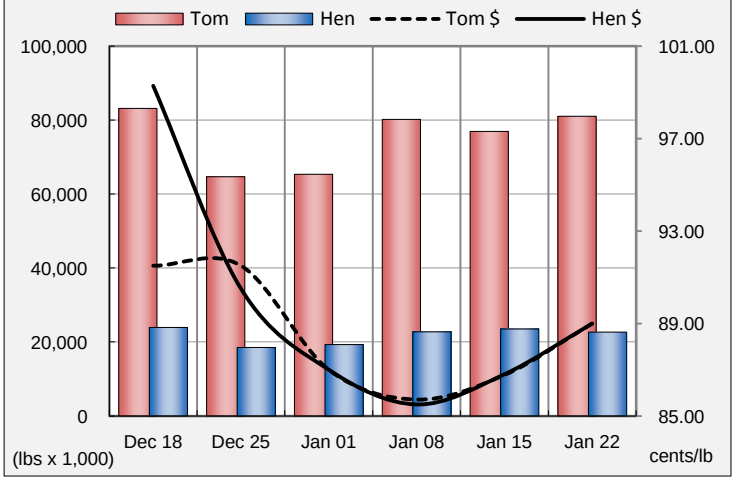

Cold Storage Holdings - Frozen Hen Turkeys
(1,000 pounds) Source: NASS Monthly Cold Storage

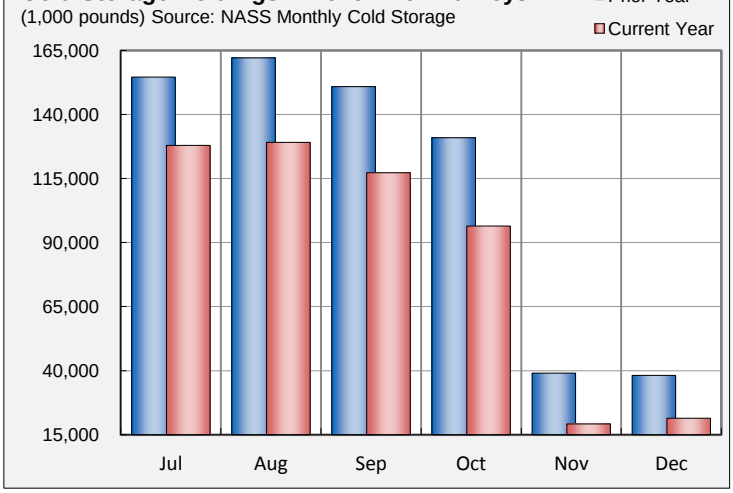

Source: USDA AMS Poultry Market News & Analysis; www.ams.usda.gov/pymnhomepage

Des Moines, IA (515) 284-4471: Email: PYMNDSM@ams.usda.gov

Prepared: 28-Jan-11 1:11 PM Central Time by GM