TURKEY: Weekly Weighted Average Prices for Frozen Whole Young Turkeys (Fri) **Fri. Dec 3, 2010**

Agricultural Marketing Service, Poultry Market News & Analysis Branch

(consumer sizes, commodity pack or equivalent, U.S. Grade A, cents/lb. (minimum 10,000 lb lots)

For the Week Ending December 03, 2010

National	Current Week		Last Week		Last Year		November Averages		
Weighted Average Price (FOB Shipper Dock basis)	wtd avg (cents/lb)	volume (000 lbs.)	wtd avg (cents/lb)	volume (000 lbs.)	wtd avg (cents/lb)	volume (000 lbs.)	This Month	Last Month	Last Year
8-16 lb. (Hens)	95.12	638	105.87	1,242	85.21	--	106.05	107.22	82.03
16-24 lb. (Toms)	96.35	130	106.00	414	85.41	--	105.44	105.01	82.20

NOTE: Effective January 3, 2011, the 3 regional quotations for hens and toms will be discontinued.

Regional	Current Week		Last Week		Last Year		November Averages		
Weighted Average Price (Delivered basis)	wtd avg (cents/lb)	volume (000 lbs.)	wtd avg (cents/lb)	volume (000 lbs.)	wtd avg (cents/lb)	volume (000 lbs.)	This Month	Last Month	Last Year
8-16 lb. (Hens)									
Eastern Region	106.80 [1]		111.70	200	89.75		109.29	111.03	84.96
Central Region	97.83	518	109.01	1,042	87.60		108.35	111.05	85.25
Western Region	103.50	120	109.50 [1]		88.50		110.64	108.60	84.87
16-24 lb. (Toms)									
Eastern Region	103.50	40	109.64	140	90.17		108.97	108.10	85.28
Central Region	98.39	90	109.66	274	88.21		107.89	108.30	85.37
Western Region	109.50 [1]		109.50 [1]		88.31		110.53	109.03	84.93

[1] based on offers.

2010 — 2009 — Prior 3 Year Avg.

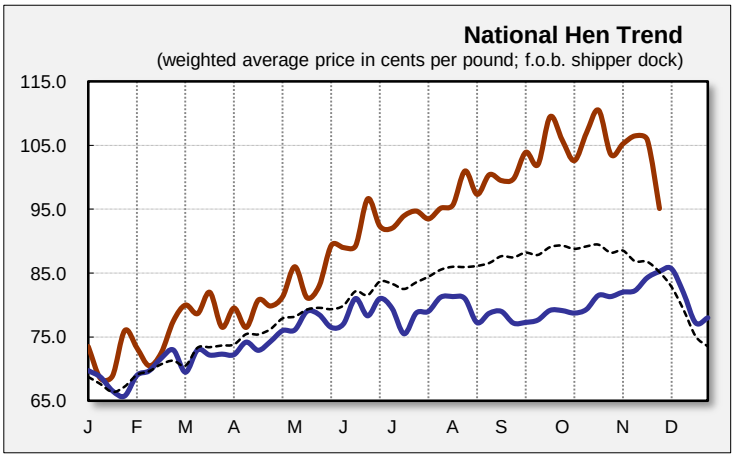

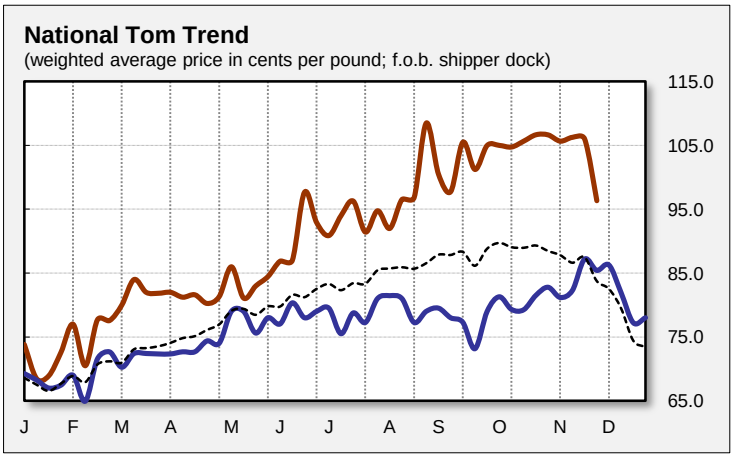

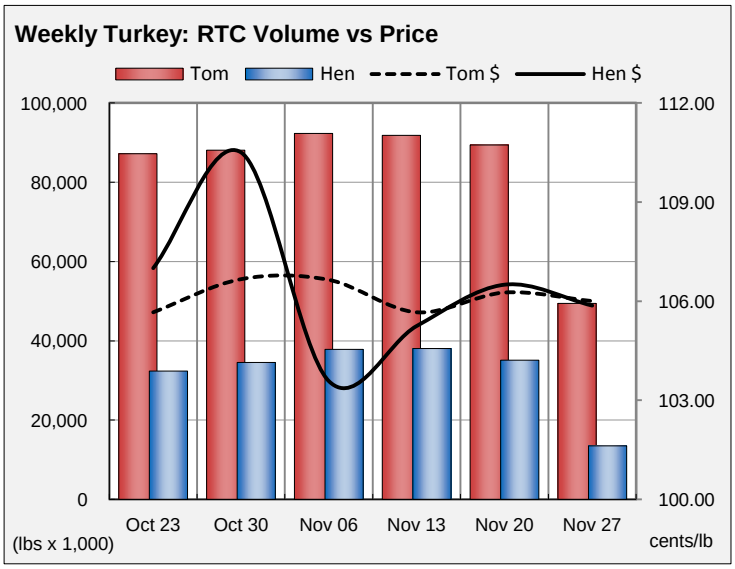

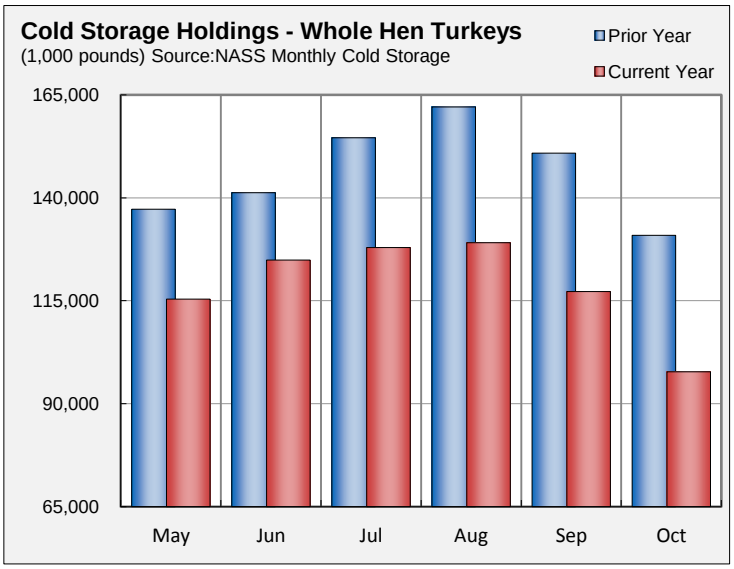

Source: USDA AMS Poultry Market News & Analysis; www.ams.usda.gov/pymnhomepage

Des Moines, IA (515) 284-4471: Email: PYMNDSM@ams.usda.gov

Prepared: 03-Dec-10 2:05 PM Central Time by GM