TURKEY: Weekly Weighted Average Prices for Frozen Whole Young Turkeys (Fri) **Fri. Aug 6, 2010**

Agricultural Marketing Service, Poultry Market News & Analysis Branch

(consumer sizes, commodity pack or equivalent, U.S. Grade A, cents/lb. (minimum 10,000 lb lots)

For the Week Ending August 06, 2010

CORRECTION

National	Current Week		Last Week		Last Year		July Averages		
Weighted Average Price (FOB Shipper Dock basis)	wtd avg (cents/lb)	volume (000 lbs.)	wtd avg (cents/lb)	volume (000 lbs.)	wtd avg (cents/lb)	volume (000 lbs.)	This Month	Last Month	Last Year
8-16 lb. (Hens)	95.67 [1]		95.17 [1]		81.31	--	94.67	90.28	*78.86*
16-24 lb. (Toms)	92.00	10	94.77 [1]		81.45	--	94.46	89.98	*78.70*

Regional	Current Week		Last Week		Last Year		July Averages		
Weighted Average Price (Delivered basis)	wtd avg (cents/lb)	volume (000 lbs.)	wtd avg (cents/lb)	volume (000 lbs.)	wtd avg (cents/lb)	volume (000 lbs.)	This Month	Last Month	Last Year
8-16 lb. (Hens)									
Eastern Region	100.90 [1]		99.70 [1]		81.60 [1]		98.68	93.38	82.68
Central Region	98.10 [1]		98.80 [1]		81.31		98.84	95.47	81.08
Western Region	97.60 [1]		96.60 [1]		81.60 [1]		95.89	91.19	81.82
16-24 lb. (Toms)									
Eastern Region	100.20 [1]		99.30 [1]		81.15 [1]		98.92	93.25	82.39
Central Region	95.00	10	98.50 [1]		81.45		98.41	94.74	80.89
Western Region	96.80 [1]		96.30 [1]		81.60 [1]		95.82	91.19	81.82

[1] based on offers.

2010 — 2009 — Prior 3 Year Avg.

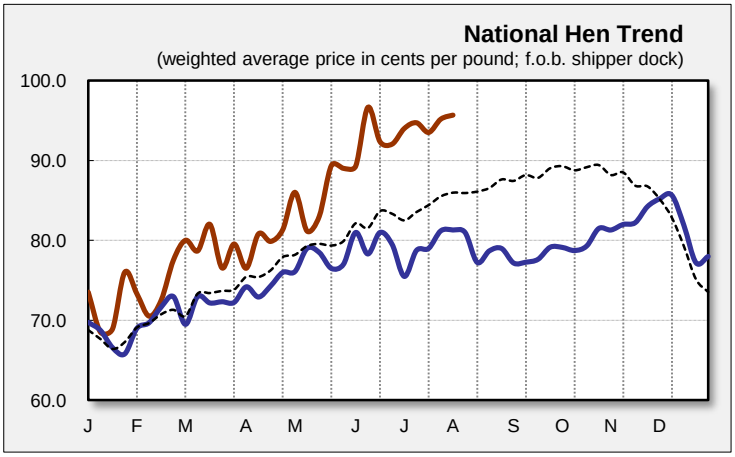

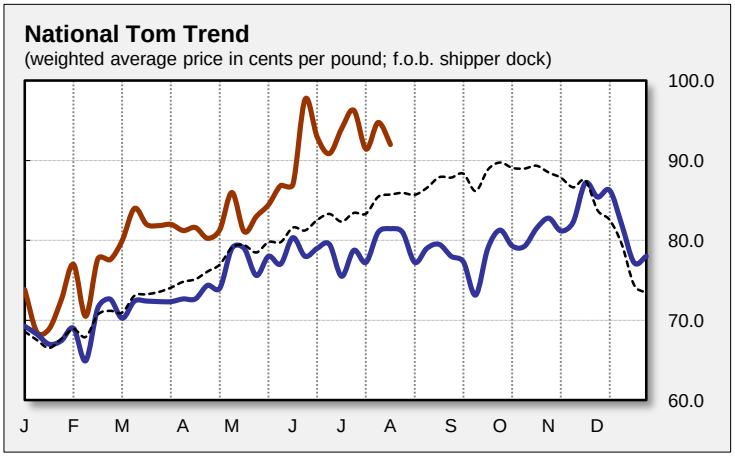

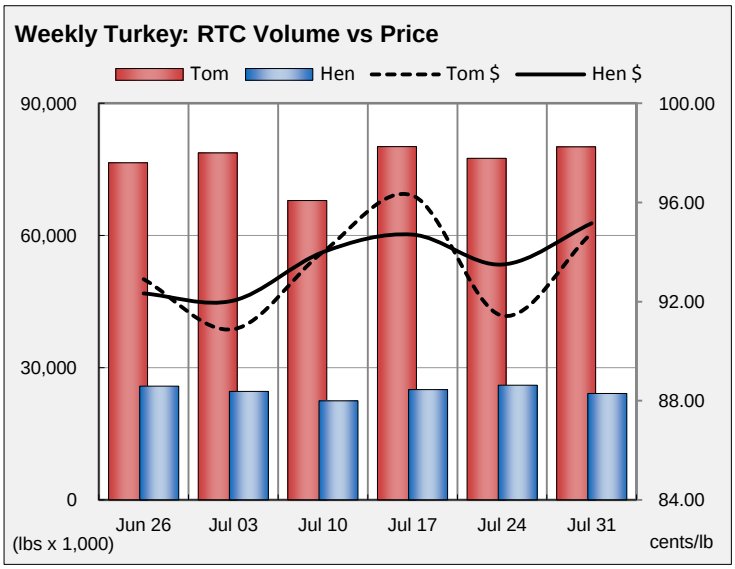

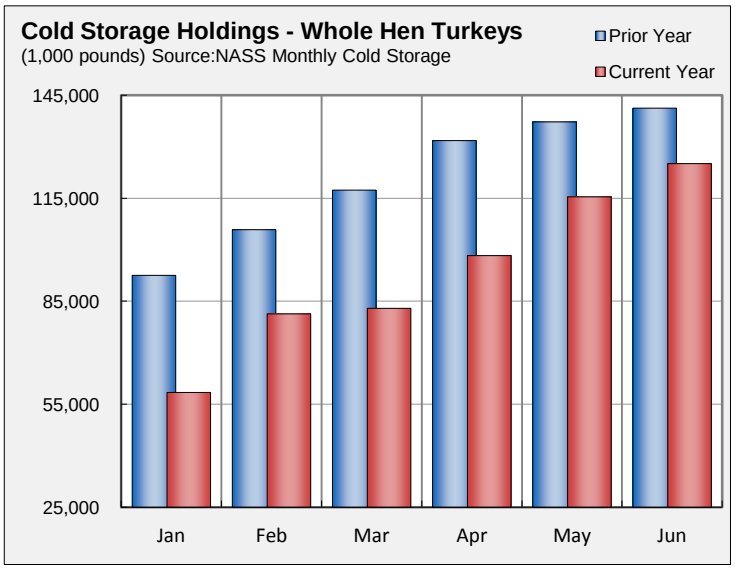

Source: USDA AMS Poultry Market News & Analysis; www.ams.usda.gov/pymnhomepage

Des Moines, IA (515) 284-4471: Email: PYMNDSM@ams.usda.gov

Prepared: 06-Aug-10 2:38 PM Central Time by GLM