TURKEY: Weekly Weighted Average Prices for Frozen Whole Young Turkeys (Fri) **Fri. May 28, 2010**

Agricultural Marketing Service, Poultry Market News & Analysis Branch

(consumer sizes, commodity pack or equivalent, U.S. Grade A, cents/lb. (minimum 10,000 lb lots)

For the Week Ending May 28, 2010

National	Current Week		Last Week		Last Year		May Averages		
Weighted Average Price (FOB Shipper Dock basis)	wtd avg (cents/lb)	volume (000 lbs.)	wtd avg (cents/lb)	volume (000 lbs.)	wtd avg (cents/lb)	volume (000 lbs.)	This Month	Last Month	Last Year
8-16 lb. (Hens)	89.36	220	82.99	201	76.50	--	82.46	80.43	75.61
16-24 lb. (Toms)	84.47 [1]		83.00	40	78.00	--	82.33	80.70	75.58

Regional	Current Week		Last Week		Last Year		May Averages		
Weighted Average Price (Delivered basis)	wtd avg (cents/lb)	volume (000 lbs.)	wtd avg (cents/lb)	volume (000 lbs.)	wtd avg (cents/lb)	volume (000 lbs.)	This Month	Last Month	Last Year
8-16 lb. (Hens)									
Eastern Region	92.33	180	85.92 [1]		79.50 [1]		86.45	83.90	78.71
Central Region	92.50	40	85.00	201	79.50 [1]		84.73	82.90	78.74
Western Region	87.60 [1]		84.83 [1]		79.50 [1]		85.10	83.45	78.50
16-24 lb. (Toms)									
Eastern Region	87.60 [1]		85.92 [1]		81.00		86.26	83.93	78.75
Central Region	87.20 [1]		85.00	40	79.50 [1]		84.43	83.35	78.59
Western Region	87.60 [1]		84.83 [1]		79.50 [1]		85.10	83.60	78.50

[1] based on offers.

2010 — 2009 — Prior 3 Year Avg.

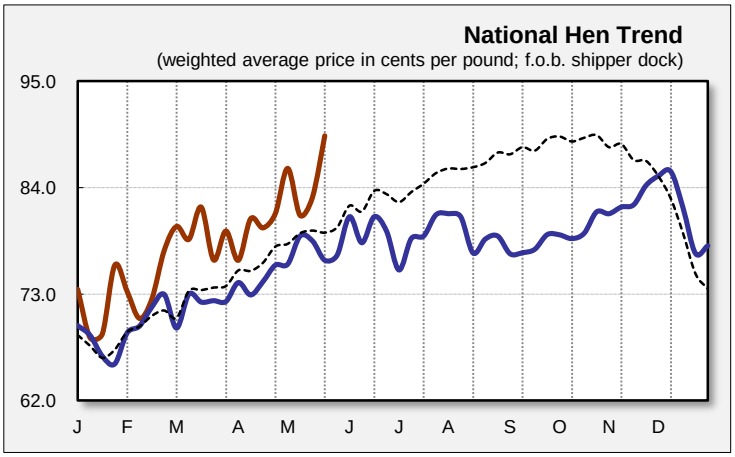

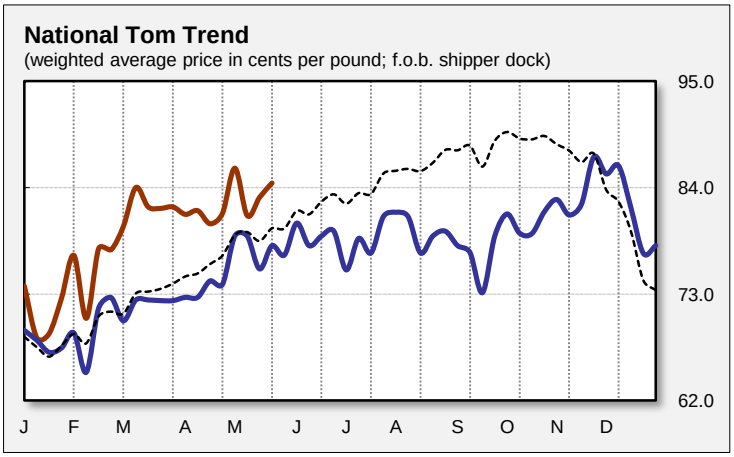

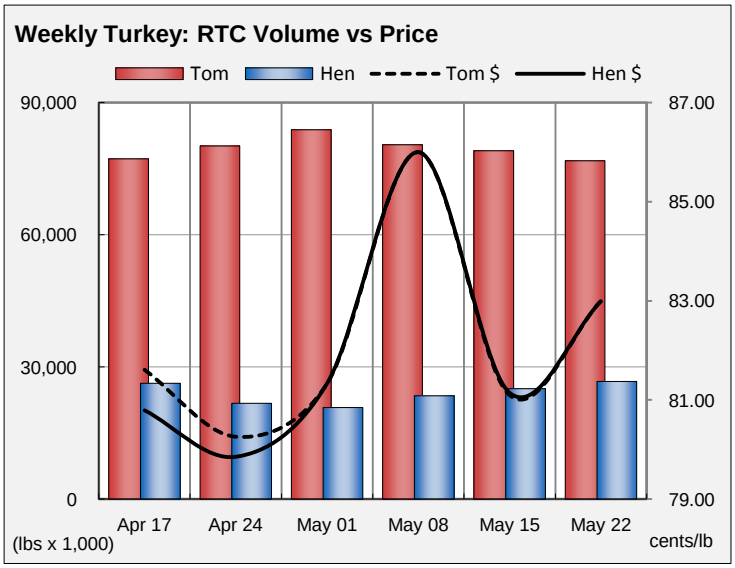

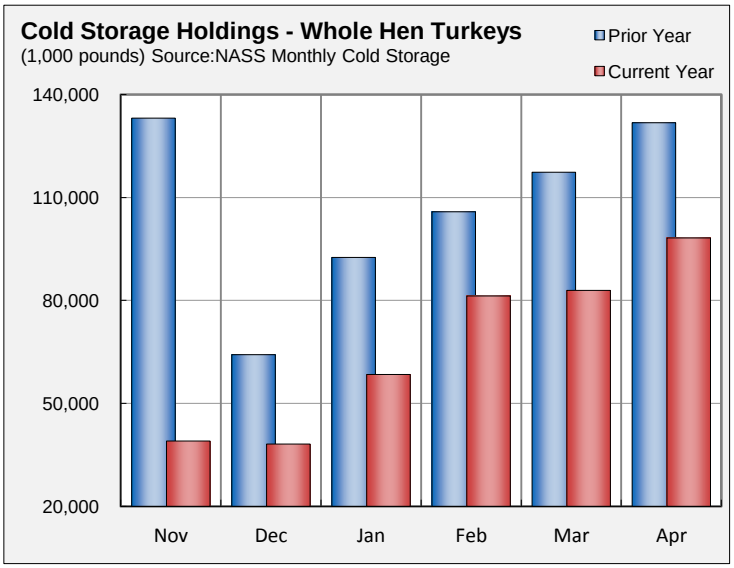

Source: USDA AMS Poultry Market News & Analysis; www.ams.usda.gov/pymnhomepage

Des Moines, IA (515) 284-4471: Email: PYMNDSM@ams.usda.gov

Prepared: 28-May-10 1:33 PM Central Time by GLM