TURKEY: Weekly Weighted Average Prices for Frozen Whole Young Turkeys (Fri) **Fri. May 21, 2010**

Agricultural Marketing Service, Poultry Market News & Analysis Branch

(consumer sizes, commodity pack or equivalent, U.S. Grade A, cents/lb. (minimum 10,000 lb lots)

For the Week Ending May 21, 2010

National	Current Week		Last Week		Last Year		April Averages		
Weighted Average Price (FOB Shipper Dock basis)	wtd avg (cents/lb)	volume (000 lbs.)	wtd avg (cents/lb)	volume (000 lbs.)	wtd avg (cents/lb)	volume (000 lbs.)	This Month	Last Month	Last Year
8-16 lb. (Hens)	82.99	201	81.14	840	78.50	--	80.43	78.90	73.42
16-24 lb. (Toms)	83.00	40	81.10	1,240	75.60	--	80.70	79.04	73.20

Regional	Current Week		Last Week		Last Year		April Averages		
Weighted Average Price (Delivered basis)	wtd avg (cents/lb)	volume (000 lbs.)	wtd avg (cents/lb)	volume (000 lbs.)	wtd avg (cents/lb)	volume (000 lbs.)	This Month	Last Month	Last Year
8-16 lb. (Hens)									
Eastern Region	85.92 [1]		87.00	40	78.50 [1]		83.90	82.64	76.59
Central Region	85.00	201	84.00	800	81.50		82.90	80.61	76.10
Western Region	84.83 [1]		84.00 [1]		78.50 [1]		83.45	82.34	76.57
16-24 lb. (Toms)									
Eastern Region	85.92 [1]		87.00	40	78.50 [1]		83.93	82.82	76.57
Central Region	85.00	40	84.00	1,200	81.50		83.35	80.61	75.49
Western Region	84.83 [1]		84.00 [1]		78.50 [1]		83.60	82.48	76.55

[1] based on offers.

2010 — 2009 — Prior 3 Year Avg.

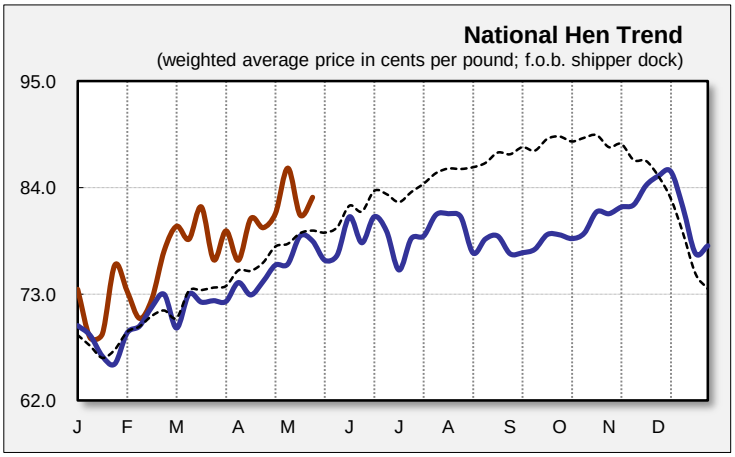

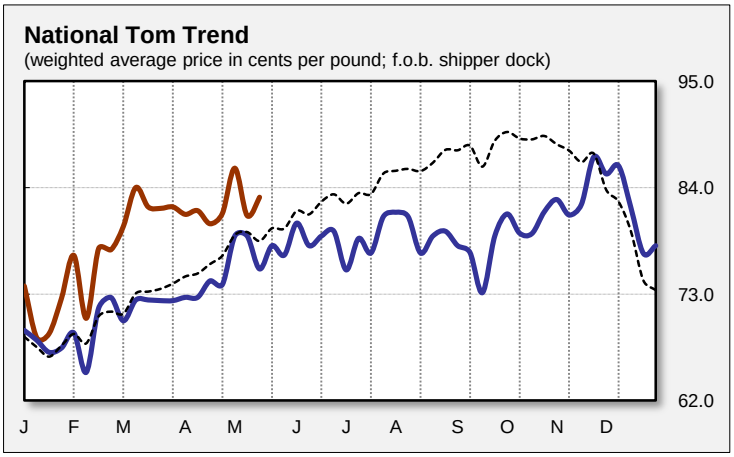

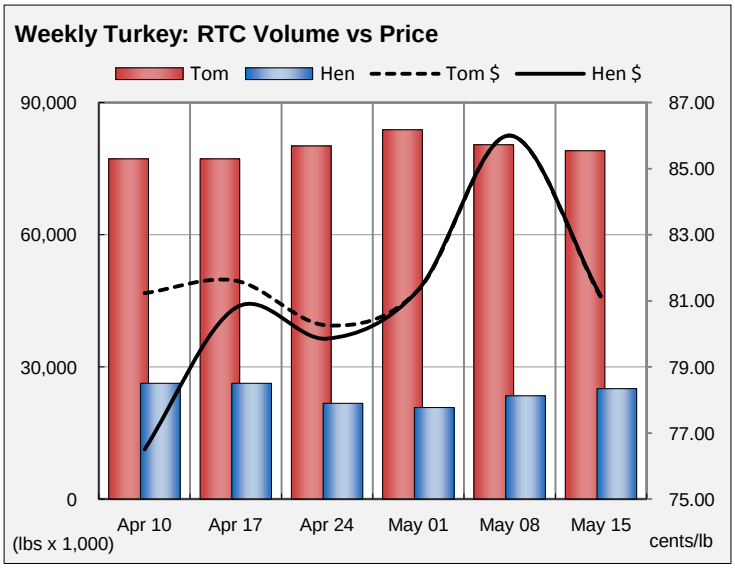

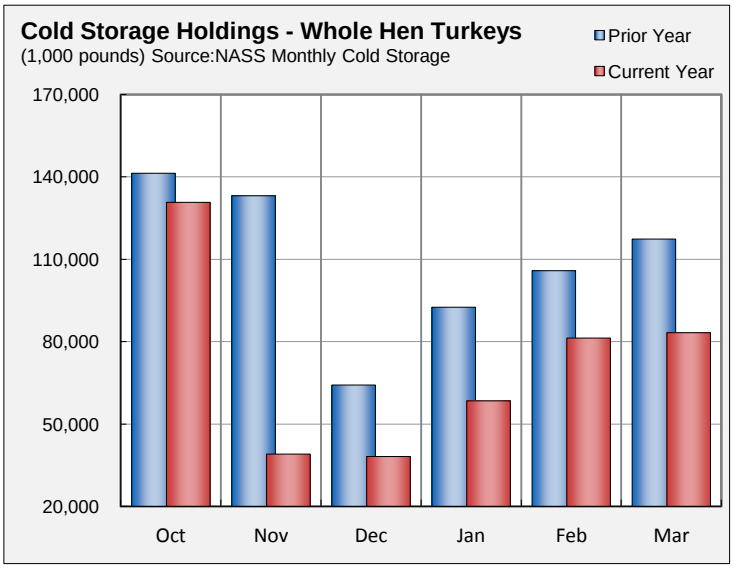

Source: USDA AMS Poultry Market News & Analysis; www.ams.usda.gov/pymnhomepage

Des Moines, IA (515) 284-4471: Email: PYMNDSM@ams.usda.gov

Prepared: 21-May-10 1:03 PM Central Time by GLM