TURKEY: Weekly Weighted Average Prices for Frozen Whole Young Turkeys (Fri) **Fri., April 30, 2010**

Agricultural Marketing Service, Poultry Market News & Analysis Branch *****CORRECTION*****

(consumer sizes, commodity pack or equivalent, U.S. Grade A, cents/lb. (minimum 10,000 lb lots)

For the Week Ending April 30, 2010

National	Current Week		Last Week		Last Year		April Averages		
Weighted Average Price (FOB Shipper Dock basis)	wtd avg (cents/lb)	volume (000 lbs.)	wtd avg (cents/lb)	volume (000 lbs.)	wtd avg (cents/lb)	volume (000 lbs.)	This Month	Last Month	Last Year
8-16 lb. (Hens)	81.33 [1]		79.85	340	76.00	--	80.43	78.90	*73.42*
16-24 lb. (Toms)	81.33 [1]		80.26	500	74.00	--	80.70	79.04	*73.20*

Regional	Current Week		Last Week		Last Year		April Averages		
Weighted Average Price (Delivered basis)	wtd avg (cents/lb)	volume (000 lbs.)	wtd avg (cents/lb)	volume (000 lbs.)	wtd avg (cents/lb)	volume (000 lbs.)	This Month	Last Month	Last Year
8-16 lb. (Hens)									
Eastern Region	84.50 [1]		86.00	40	77.50 [1]		83.90	82.64	76.59
Central Region	84.00 [1]		83.50	140	79.00		82.90	80.61	76.10
Western Region	84.50 [1]		81.50	160	77.50 [1]		83.45	82.34	76.57
16-24 lb. (Toms)									
Eastern Region	84.50 [1]		85.25	160	77.50 [1]		83.93	82.82	76.57
Central Region	84.00 [1]		83.50	140	76.25 [1]		83.35	80.61	75.49
Western Region	84.50 [1]		81.50	200	77.50 [1]		83.60	82.48	76.55

[1] based on offers.

2010 — 2009 — Prior 3 Year Avg.

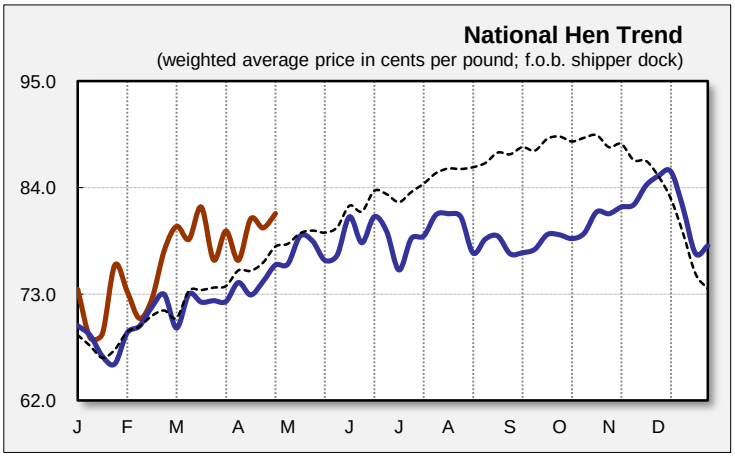

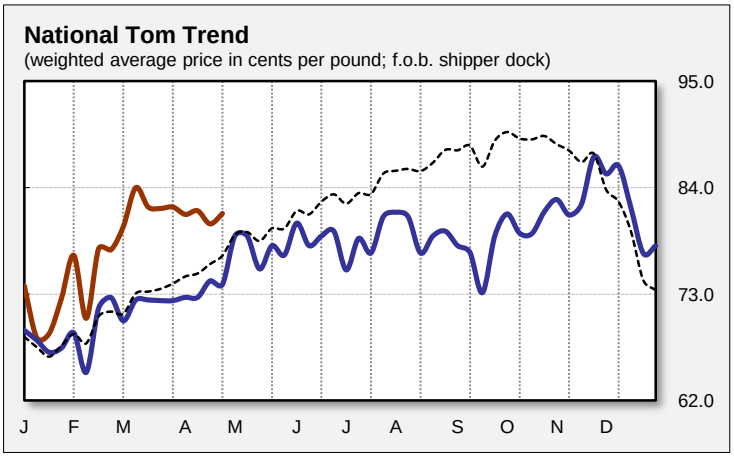

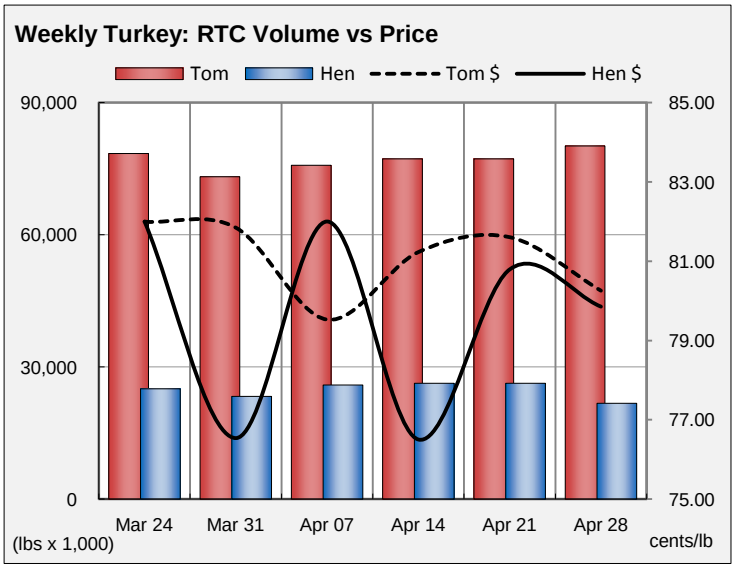

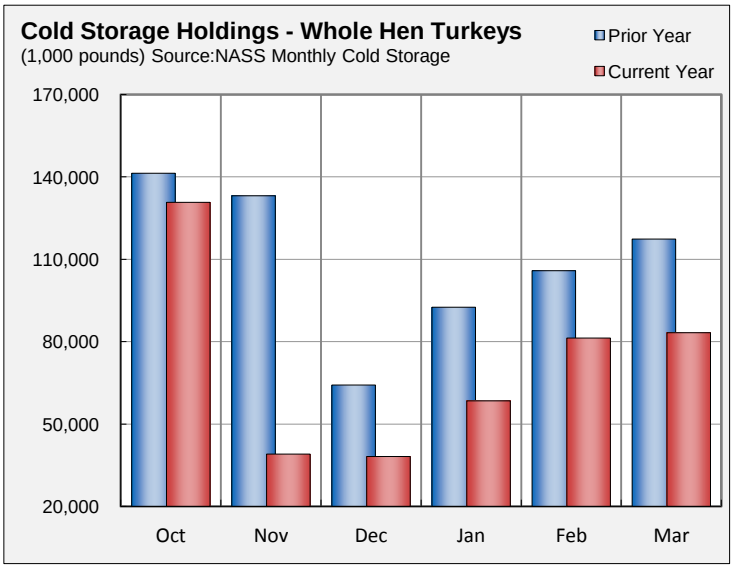

Source: USDA AMS Poultry Market News & Analysis; www.ams.usda.gov/pymnhomepage

Des Moines, IA (515) 284-4471: Email: PYMNDSM@ams.usda.gov

Prepared: 04-May-10 1:52 PM Central Time by GLM