TURKEY: Weekly Weighted Average Prices for Frozen Whole Young Turkeys (Fri) **Fri. Apr 23, 2010**

Agricultural Marketing Service, Poultry Market News & Analysis Branch

(consumer sizes, commodity pack or equivalent, U.S. Grade A, cents/lb. (minimum 10,000 lb lots)

For the Week Ending April 23, 2010

National	Current Week		Last Week		Last Year		March Averages		
Weighted Average Price (FOB Shipper Dock basis)	wtd avg (cents/lb)	volume (000 lbs.)	wtd avg (cents/lb)	volume (000 lbs.)	wtd avg (cents/lb)	volume (000 lbs.)	This Month	Last Month	Last Year
8-16 lb. (Hens)	79.85	340	80.79	340	74.30	--	78.90	75.25	72.30
16-24 lb. (Toms)	80.26	500	81.61	360	74.37	--	79.04	75.26	72.30

Regional	Current Week		Last Week		Last Year		March Averages		
Weighted Average Price (Delivered basis)	wtd avg (cents/lb)	volume (000 lbs.)	wtd avg (cents/lb)	volume (000 lbs.)	wtd avg (cents/lb)	volume (000 lbs.)	This Month	Last Month	Last Year
8-16 lb. (Hens)									
Eastern Region	86.00	40	83.68	340	77.00		82.64	78.72	75.22
Central Region	83.50	140	82.50 [1]		77.93		80.61	77.36	75.32
Western Region	81.50	160	83.00 [1]		78.00		82.34	78.28	75.34
16-24 lb. (Toms)									
Eastern Region	85.25	160	85.00	160	77.29		82.82	78.69	75.26
Central Region	83.50	140	83.50	200	78.50		80.61	77.44	75.27
Western Region	81.50	200	83.50 [1]		77.20 [1]		82.48	78.31	75.34

[1] based on offers.

2010 — 2009 — Prior 3 Year Avg.

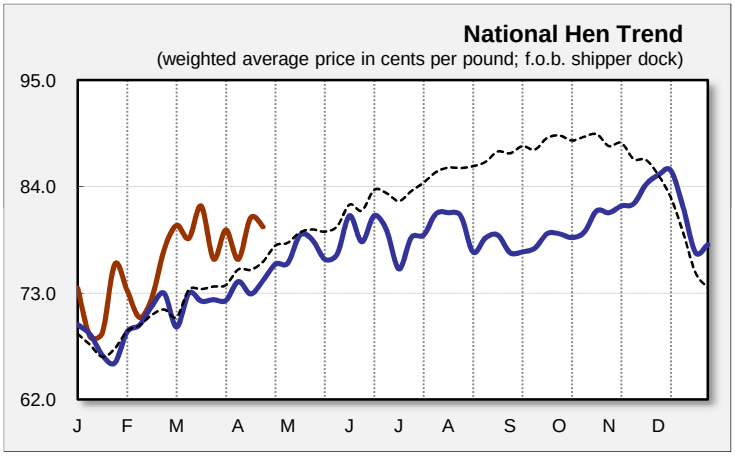

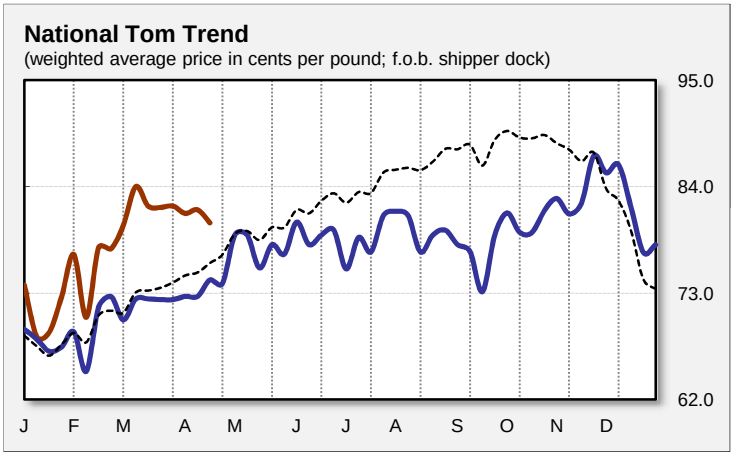

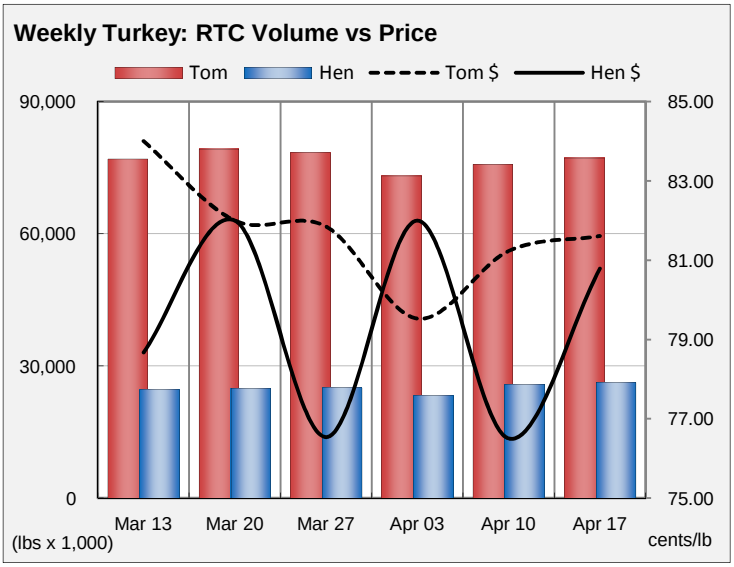

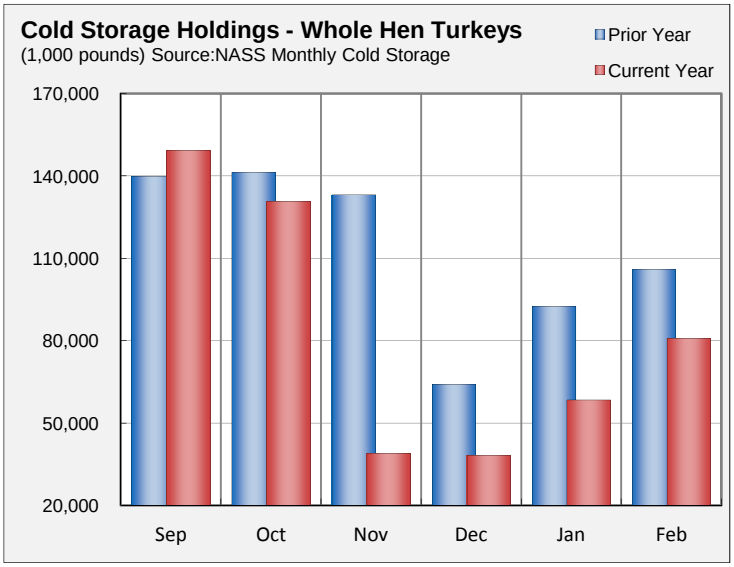

Source: USDA AMS Poultry Market News & Analysis; www.ams.usda.gov/pymnhomepage

Des Moines, IA (515) 284-4471: Email: PYMNDSM@ams.usda.gov

Prepared: 23-Apr-10 1:03 PM Central Time by GLM