TURKEY: Weekly Weighted Average Prices for Frozen Whole Young Turkeys (Fri) **Fri. Apr 16, 2010**

Agricultural Marketing Service, Poultry Market News & Analysis Branch

(consumer sizes, commodity pack or equivalent, U.S. Grade A, cents/lb. (minimum 10,000 lb lots)

For the Week Ending April 16, 2010

National	Current Week		Last Week		Last Year		March Averages		
Weighted Average Price (FOB Shipper Dock basis)	wtd avg (cents/lb)	volume (000 lbs.)	wtd avg (cents/lb)	volume (000 lbs.)	wtd avg (cents/lb)	volume (000 lbs.)	This Month	Last Month	Last Year
8-16 lb. (Hens)	80.79	340	76.50	20	72.92	--	78.90	75.25	72.30
16-24 lb. (Toms)	81.61	360	81.23	300	72.67	--	79.04	75.26	72.30

Regional	Current Week		Last Week		Last Year		March Averages		
Weighted Average Price (Delivered basis)	wtd avg (cents/lb)	volume (000 lbs.)	wtd avg (cents/lb)	volume (000 lbs.)	wtd avg (cents/lb)	volume (000 lbs.)	This Month	Last Month	Last Year
8-16 lb. (Hens)									
Eastern Region	83.68	340	82.80 [1]		76.00 [1]		82.64	78.72	75.22
Central Region	82.50 [1]		79.50	20	75.75 [1]		80.61	77.36	75.32
Western Region	83.00 [1]		82.80 [1]		76.00 [1]		82.34	78.28	75.34
16-24 lb. (Toms)									
Eastern Region	85.00	160	82.80 [1]		76.00 [1]		82.82	78.69	75.26
Central Region	83.50	200	84.23	300	75.00 [1]		80.61	77.44	75.27
Western Region	83.50 [1]		82.80 [1]		76.00 [1]		82.48	78.31	75.34

[1] based on offers.

2010 — 2009 — Prior 3 Year Avg.

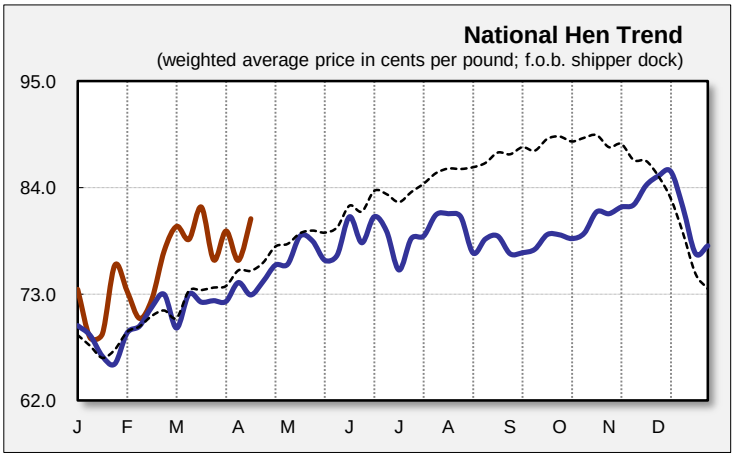

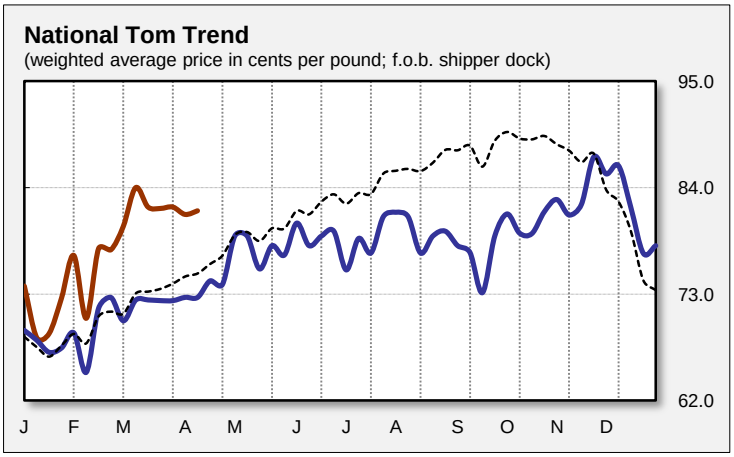

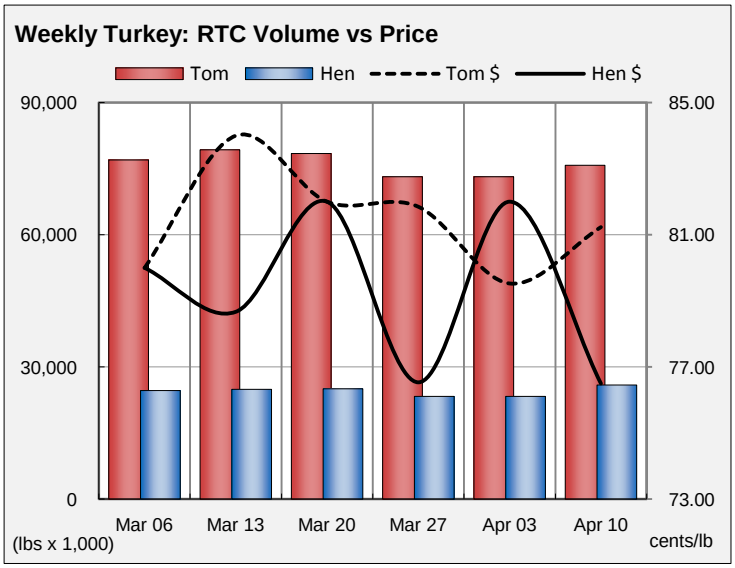

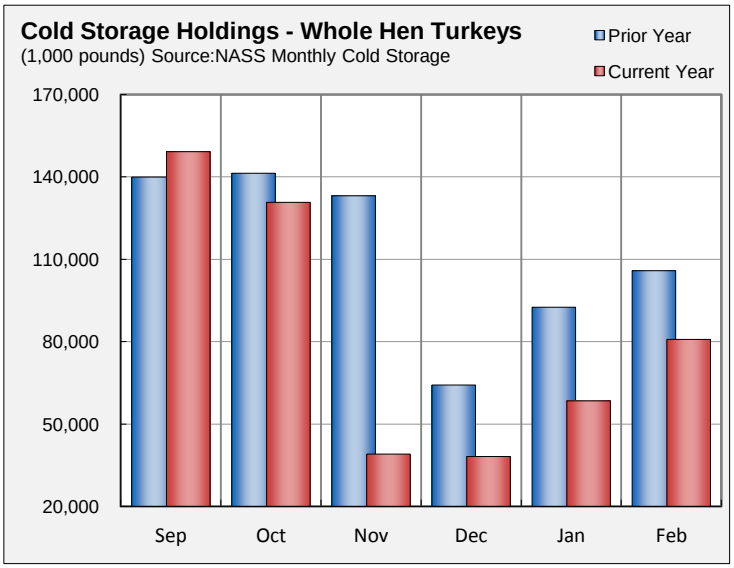

Source: USDA AMS Poultry Market News & Analysis; www.ams.usda.gov/pymnhomepage

Des Moines, IA (515) 284-4471: Email: PYMNDSM@ams.usda.gov

Prepared: 16-Apr-10 12:49 PM Central Time by GLM