TURKEY: Weekly Weighted Average Prices for Frozen Whole Young Turkeys (Fri) **Fri. Apr 2, 2010**

Agricultural Marketing Service, Poultry Market News & Analysis Branch

(consumer sizes, commodity pack or equivalent, U.S. Grade A, cents/lb. (minimum 10,000 lb lots)

For the Week Ending April 02, 2010

National	Current Week		Last Week		Last Year		March Averages		
Weighted Average Price (FOB Shipper Dock basis)	wtd avg (cents/lb)	volume (000 lbs.)	wtd avg (cents/lb)	volume (000 lbs.)	wtd avg (cents/lb)	volume (000 lbs.)	This Month	Last Month	Last Year
8-16 lb. (Hens)	79.53 [1]		76.54	840	72.25	--	78.90	75.25	72.30
16-24 lb. (Toms)	82.00	320	81.85	200	72.33	--	79.04	75.26	72.30

Regional	Current Week		Last Week		Last Year		March Averages		
Weighted Average Price (Delivered basis)	wtd avg (cents/lb)	volume (000 lbs.)	wtd avg (cents/lb)	volume (000 lbs.)	wtd avg (cents/lb)	volume (000 lbs.)	This Month	Last Month	Last Year
8-16 lb. (Hens)									
Eastern Region	82.90 [1]		83.00 [1]		77.07		82.64	78.72	75.22
Central Region	81.40 [1]		80.25	40	77.50		80.61	77.36	75.32
Western Region	82.90 [1]		79.50	800	75.80 [1]		82.34	78.28	75.34
16-24 lb. (Toms)									
Eastern Region	84.00	320	85.00	160	76.50		82.82	78.69	75.26
Central Region	81.40 [1]		80.25	40	75.00 [1]		80.61	77.44	75.27
Western Region	82.90 [1]		83.00 [1]		75.80 [1]		82.48	78.31	75.34

[1] based on offers.

2010 — 2009 — Prior 3 Year Avg.

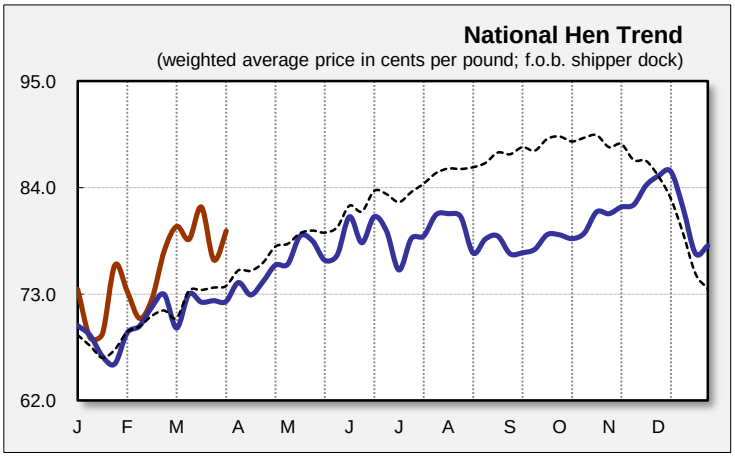

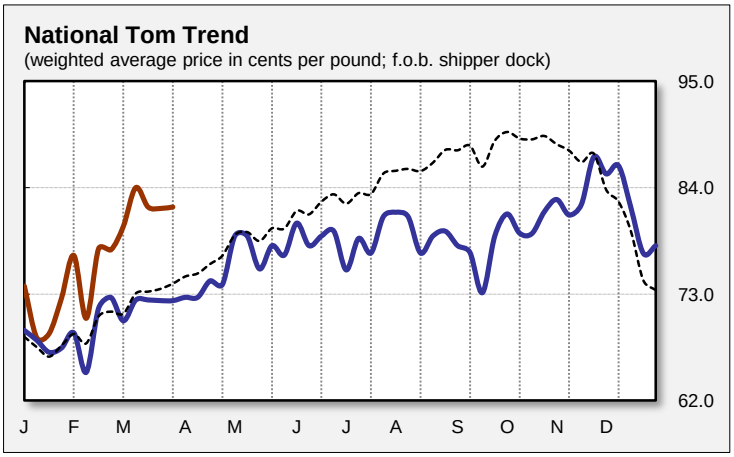

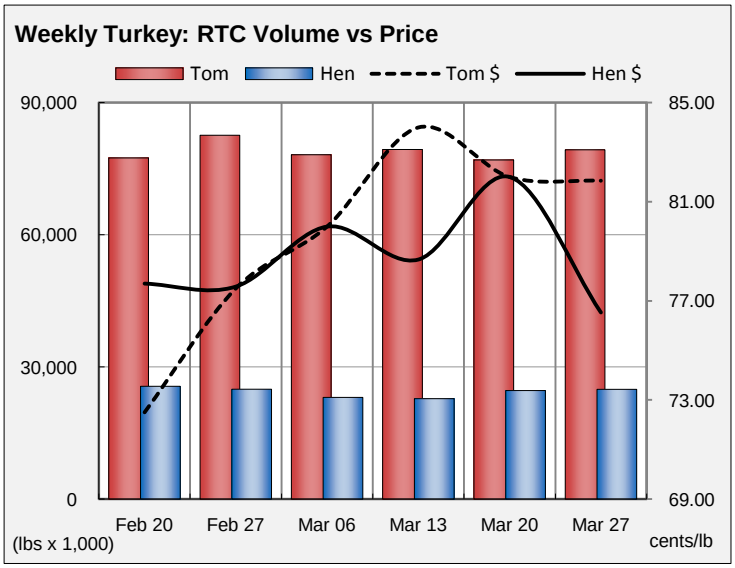

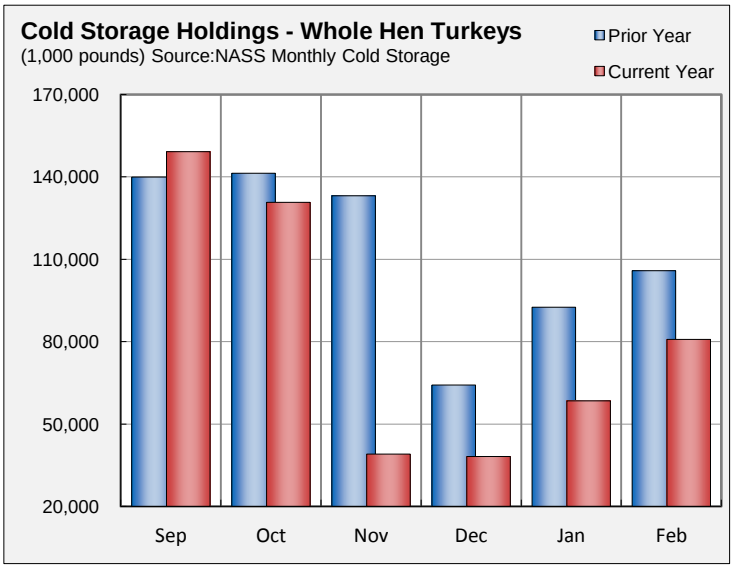

Source: USDA AMS Poultry Market News & Analysis; www.ams.usda.gov/pymnhomepage

Des Moines, IA (515) 284-4471: Email: PYMNDSM@ams.usda.gov

Prepared: 02-Apr-10 1:03 PM Central Time by GLM