TURKEY: Weekly Weighted Average Prices for Frozen Whole Young Turkeys (Fri) **Fri. Feb 19, 2010**

Agricultural Marketing Service, Poultry Market News & Analysis Branch

(consumer sizes, commodity pack or equivalent, U.S. Grade A, cents/lb. (minimum 10,000 lb lots)

For the Week Ending February 19, 2010

National	Current Week		Last Week		Last Year		January Averages		
Weighted Average Price (FOB Shipper Dock basis)	wtd avg (cents/lb)	volume (000 lbs.)	wtd avg (cents/lb)	volume (000 lbs.)	wtd avg (cents/lb)	volume (000 lbs.)	This Month	Last Month	Last Year
8-16 lb. (Hens)	72.50	20	70.50	1,000	71.67	--	72.71	83.79	68.75
16-24 lb. (Toms)	77.70	100	70.50	1,000	71.55	--	72.69	83.88	68.33

Regional	Current Week		Last Week		Last Year		January Averages		
Weighted Average Price (Delivered basis)	wtd avg (cents/lb)	volume (000 lbs.)	wtd avg (cents/lb)	volume (000 lbs.)	wtd avg (cents/lb)	volume (000 lbs.)	This Month	Last Month	Last Year
8-16 lb. (Hens)									
Eastern Region	79.75 [1]		77.50 [1]		77.67		76.50	87.93	71.73
Central Region	77.50	20	73.50	1,000	74.42		74.13	87.65	71.63
Western Region	79.75 [1]		76.70 [1]		75.00 [1]		76.34	87.80	71.88
16-24 lb. (Toms)									
Eastern Region	82.00	80	77.50 [1]		77.37		76.34	88.03	71.20
Central Region	77.50	20	73.50	1,000	74.50		74.11	87.78	71.23
Western Region	79.75 [1]		76.70 [1]		75.00 [1]		76.34	87.80	71.55

[1] based on offers.

2010 — 2009 — Prior 3 Year Avg.

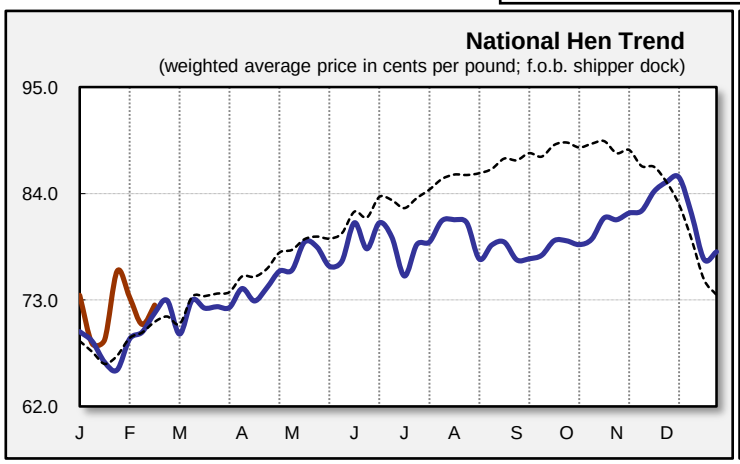

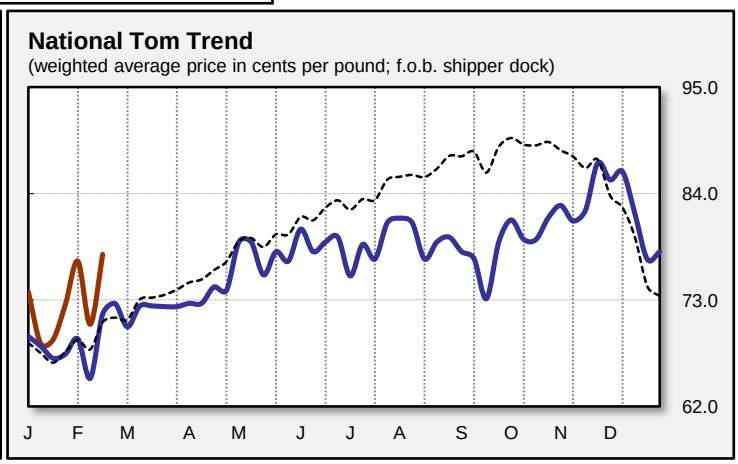

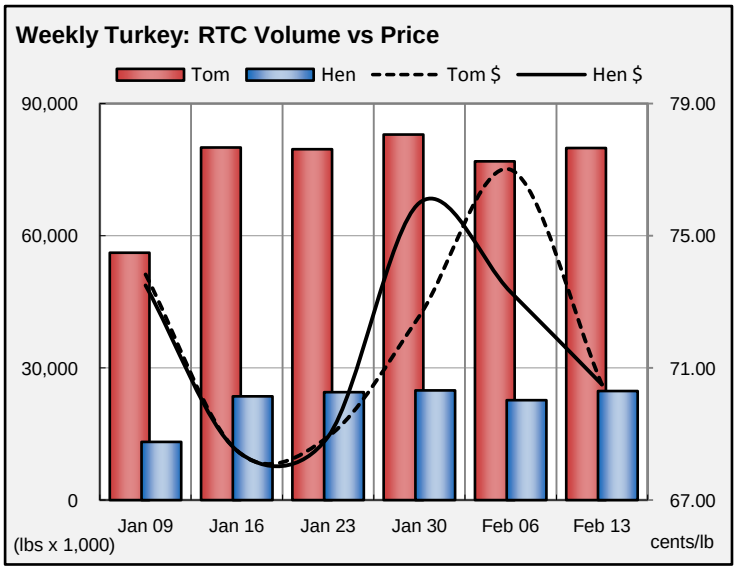

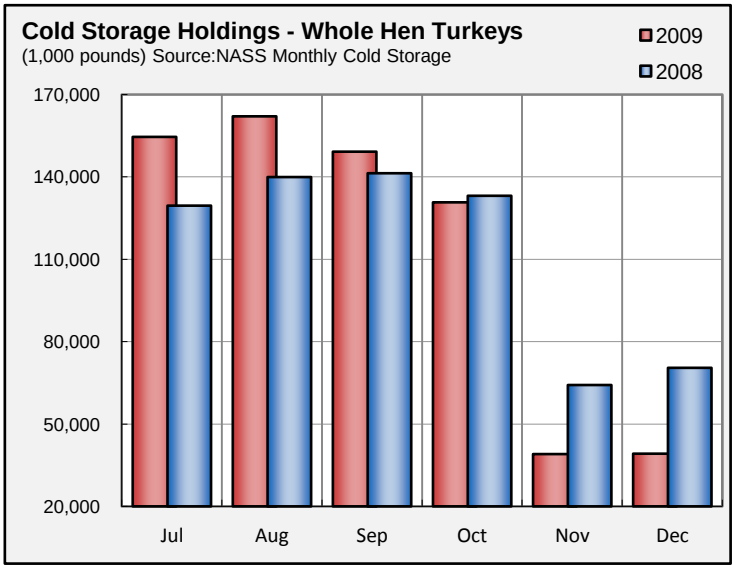

Source: USDA AMS Poultry Market News & Analysis; www.ams.usda.gov/pymnhomepage

Des Moines, IA (515) 284-4471: Email: PYMNDSM@ams.usda.gov

Prepared: 19-Feb-10 1:47 PM Central Time by GLM