INTERNATIONAL: Weekly Poultry Imports (Mon)
Agricultural Marketing Service
Poultry Market News & Analysis Branch

Mon. May 18, 2009

Federally Inspected Imports of Poultry Product to the U.S. (raw, in pounds) (preliminary)

Week ending:	Whole Product[1/]				Ground Product	
	Chicken	Turkey	Ducks/Geese	Ratites [2/]	Chicken	Turkey
5/16/2009	2,042,399	95,902	60,205	0	39,683	201,600
5/9/2009	1,714,897	248,170	51,779	0	40,683	327,530
5/17/2008	2,061,778	187,965	24,819	0	442,944	411,432
2009 Year to Date*:	34,919,863	3,167,622	1,091,424	80,440	3,804,325	4,192,115
2008 Year to Date*:	32,171,800	3,684,589	1,698,659	86,176	4,503,443	2,382,812
Month of :						
Apr 2009	7,742,440	454,095	247,457	0	800,015	954,915
Mar 2009	7,413,896	1,164,146	250,473	26,163	891,771	885,418
Apr 2008	6,936,361	604,010	335,409	0	1,025,706	612,492

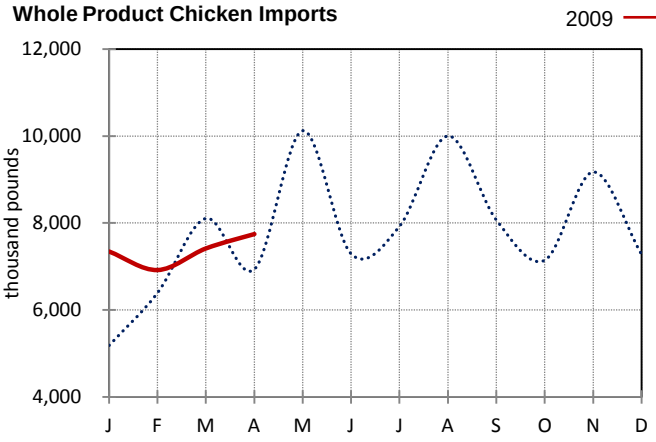

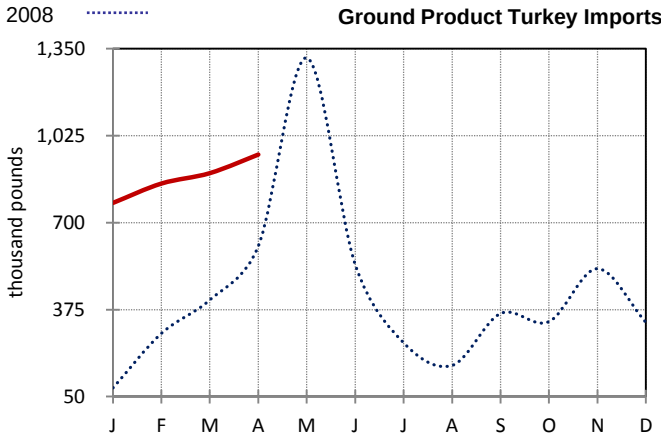

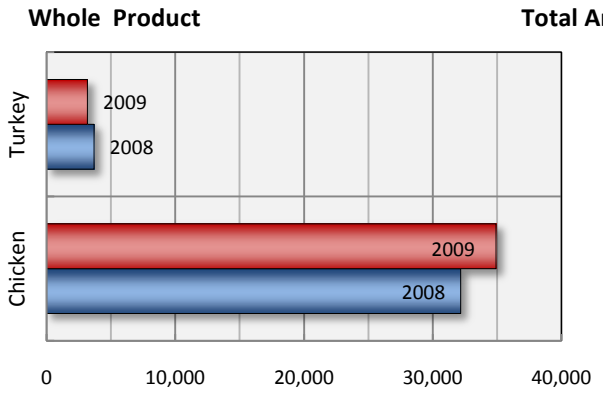

Total Annual Imports

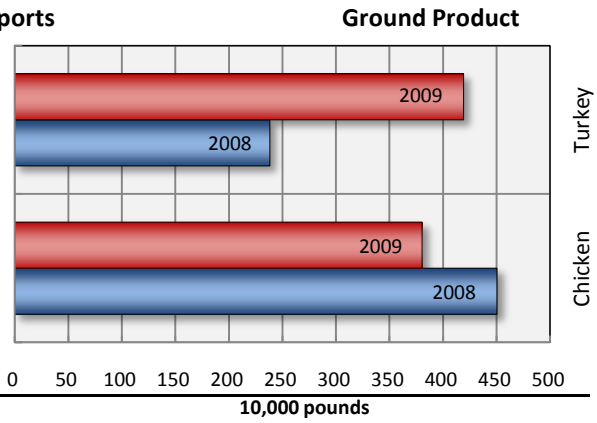

Notes:

1/:Whole product includes raw,bone-in and boneless cuts, whole birds, and parts.

2/: Ratites include ostrich and emu.

Report includes product inspected by the USDA Food Safety and Inspection Service (FSIS).

*Note: Year to-date totals reflect comparable time periods.